COBBLE HILL

# 260 **COURT** Street





## SPACE **DETAILS**

### LOCATION

East block between Kane and Degraw Streets

### SPACE

| Ground Floor | 2,284 SF* |
|--------------|-----------|
| Lower Level  | 2,372 SF* |
| *Divisible   |           |
|              | 2,372 SF* |

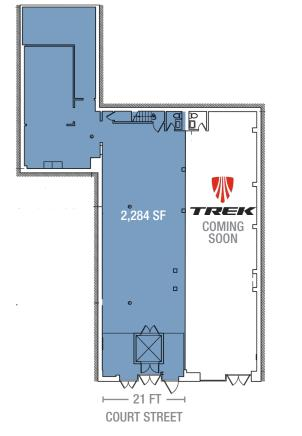
### **CEILING HEIGHT**

| Ground Floor | 14 FT |
|--------------|-------|
| Lower Level  | 10 FT |

### POSSESSION

Immediate

### **GROUND FLOOR**



### FRONTAGE

21 FT on Court Street

### **NEIGHBORS**

Trader Joe's, TD Bank, Intermix, rag & bone, Iululemon athletica, Splendid, Free People, Chipotle Mexican Grill, Starbucks, Bareburger, Benefit Cosmetics, Blue Bottle Coffee, Union Market, Cobble Hill Cinema, Pure Barre, Marine Layer, Brooklyn Bodyburn, Ponce De Leon Bank, Chase and Apple Bank

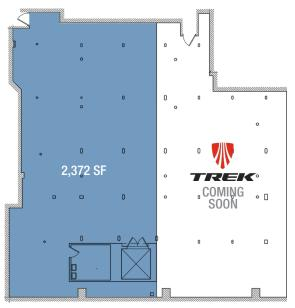
### COMMENTS

260 Court Street is the largest retail space available on Court Street, Brooklyn's most desirable shopping destination

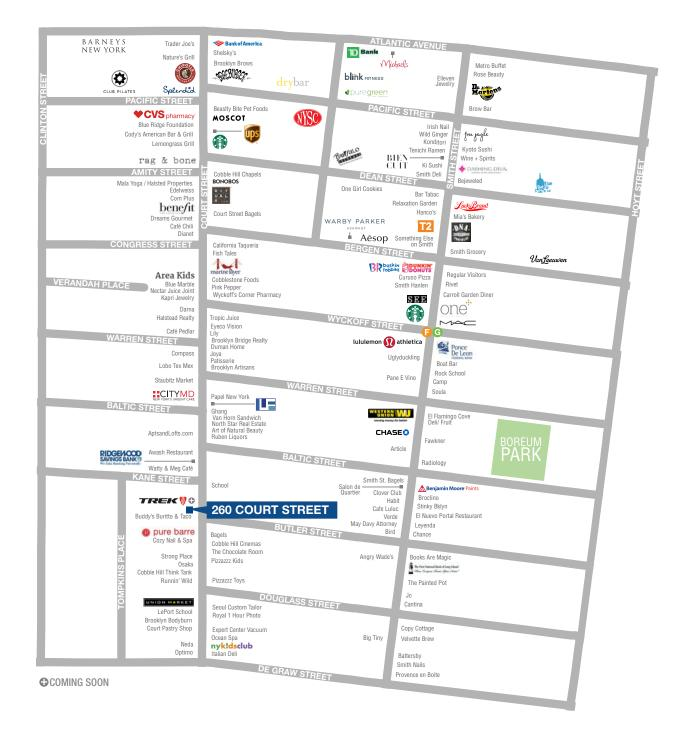
Cobble Hill is one of the most affluent Brooklyn neighborhoods

Close proximity to the Bergen Street subway servicing the pG trains with an annual ridership of 3,599,389

### LOWER LEVEL



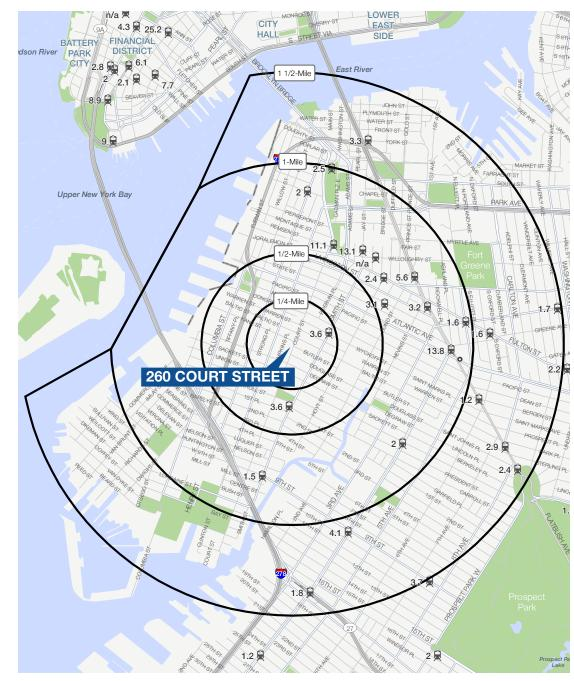
## **AREA** NEIGHBORS







### AREA DEMOGRAPHICS



### TOTAL POPULATION

| 1/4 mile    | 11,681  |
|-------------|---------|
| 1/2 mile    | 40,951  |
| 1 mile      | 103,328 |
| 1-1/2 miles | 201,000 |

### AVERAGE HOUSEHOLD INCOME

| 1/4 mile    | \$165,467 |
|-------------|-----------|
| 1/2 mile    | \$154,550 |
| 1 mile      | \$139,182 |
| 1-1/2 miles | \$133,084 |

### DAYTIME POPULATION

| 1/4 mile    | 6,755   |
|-------------|---------|
| 1/2 mile    | 29,828  |
| 1 mile      | 117,848 |
| 1-1/2 miles | 206,994 |

### **POPULATION AGED 25-44**

| 1/4 mile    | 39.36% |
|-------------|--------|
| 1/2 mile    | 40.45% |
| 1 mile      | 40.57% |
| 1-1/2 miles | 40.38% |

### TOTAL FOOD AND DINING EXPENDITURES PER HOUSEHOLD

| 1/4 mile    | \$16,329 |
|-------------|----------|
| 1/2 mile    | \$15,439 |
| 1 mile      | \$14,082 |
| 1-1/2 miles | \$13,544 |

### TOTAL APPAREL EXPENDITURES PER HOUSEHOLD

| 1/4 mile     | \$4,503 |
|--------------|---------|
| 1/2 mile     | \$4,236 |
| 1 mile       | \$3,833 |
| 1-1/2 miles  | \$3,681 |
| 2017 numbers |         |



### **CONTACT** EXCLUSIVE AGENTS

BARRY FISHBACH 212.331.0115 bfishbach@rkf.com

### **ALEX HEDAYA**

212.351.9343 ahedaya@rkf.com



#### 521 FIFTH AVENUE NEW YORK, NY 10175

212.599.3700 INFO@RKF.COM RKF.COM

© 2017 ROBERT K. FUTTERMAN & ASSOCIATES, LLC All information is from sources believed reliable, not independently verified, and thus subject to errors, omissions, and modifications such as price, listing, square footage, rates and commissions. All information, estimates and projections subject to change, market assumptions, unknown facts and conditions, and future potentialities. RKF makes no express or implied representations or warranties, as facts and results may vary materially from all information, estimates and projections.

All renderings presented are conceptual.