


740 N Larch Avenue

Elmhurst, Illinois



Property Specifications

Building Size: ±32,000 SF **UPS Dock:**

Office Size: 12,000 SF

(2-story)

Site Size: 1.0 acre

Clear Height: 16'

Docks: 2 Interior

Site Highlights

- Immediate access to I-290
- · Ample on-site parking
- 19-minute drive from O'Hare Airport
- Well maintained facility
- Building & parking expansion capabilities

Britt Casey

Executive Director +1 847 518 3280 britt.casey@cushwake.com Al Caruana

Senior Director +1 847 720 1326

Car Parking:

Sale Price:

Power:

72 spaces

\$2,848,000

(\$89.00 PSF)

800 amps@480 V

al.caruana@cushwake.com

Doug Pilcher

Director +1 847 518 3285

doug.pilcher@cushwake.com






740 N Larch Avenue

Elmhurst, Illinois

Street View









Britt Casey Executive Director +1 847 518 3280 britt.casey@cushwake.com

Al Caruana Senior Director +1 847 720 1326 al.caruana@cushwake.com Doug Pilcher
Director
+1 847 518 3285
doug.pilcher@cushwake.com

9500 W Bryn Mawr Ave, Suite 600 Rosemont, IL 60018 Main +1 847 518 9100 **cushmanwakefield.com**

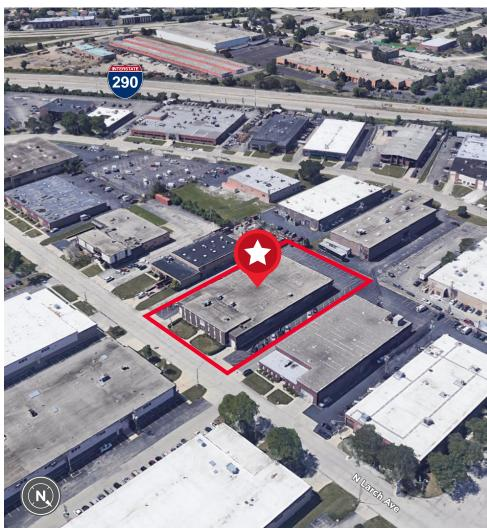


740 N Larch Avenue

Elmhurst, Illinois

Aerial View





Britt Casey

Executive Director +1 847 518 3280 britt.casey@cushwake.com

Al Caruana

Senior Director +1 847 720 1326 al.caruana@cushwake.com

Doug Pilcher

Director +1 847 518 3285 doug.pilcher@cushwake.com 9500 W Bryn Mawr Ave, Suite 600 Rosemont, IL 60018 Main +1 847 518 9100 cushmanwakefield.com



740 N Larch Avenue

Elmhurst, Illinois

Location Map



Britt Casey

Executive Director +1 847 518 3280 britt.casey@cushwake.com

Al Caruana

Senior Director +1 847 720 1326 al.caruana@cushwake.com

Doug Pilcher

Director +1 847 518 3285 doug.pilcher@cushwake.com 9500 W Bryn Mawr Ave, Suite 600 Rosemont, IL 60018 Main +1 847 518 9100 cushmanwakefield.com