

For Sale

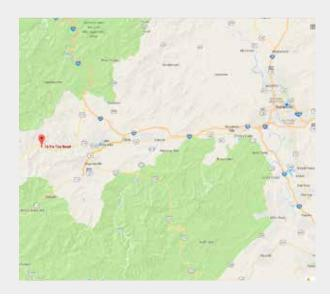
Ghost Town in the Sky

Maggie Valley, North Carolina



Property Features

- 250 acres located at the Gateway to the Great Smoky Mountain National Park, Blue Ridge Parkway and Cherokee Harrahs Casino. 1.2 Million visitors last year.
- Major 5 lane access with car count of over 23,000 cars per day.
- 98 acres developed on 4 levels with over 40 buildings including Entertainment centers, complete Western town and amusement rides.
- Paved parking for over 700 cars and Chairlift access that can carry over 1200 passengers per Hour. Buses and Vulcan-Denver Incline railway included.
- Large Ticket and Visitor center on Main level . Complete 13 page Inventory of all property that is included.



For more information:

Billy Case

828 508 4527 • billycase@naibeverly-hanks.com

410 Executive Park Asheville, NC 28801 828 210 3940

naibeverly-hanks.com

250 Acres

Investment Property





Location

Located in Maggie Valley NC home of Wheels thru time Motorcycle Museum, Stompin Grounds Dance Center, Blue Mountain Opry Center and Eaglenest Entertainment center, Joeys pancake house and more.

Access

Easy access to the property via 5 lane Soco Rd.

Description

Mountaintop park on 250 acres of prime development property. Western town operated since 1962 as Ghost Town, a major destination for families. Renovated buildings and rides including chairlift that can transport 1,200 passengers per hour. Main entrance office has soaring ceiling and stone fireplace. Paved parking for 700 vehicles. 40 buildings on 4 levels on the mountain with authentic Western town and train ride. Unlimited income potential and tremendous personal property inventory included.

Frontage

The Park is located on 123 foot of the Central Business District land with high visibility and access. The Park has a walking bridge for pedestrians and a state maintained two lane bridge for vehicle entry. The sale includes multiple signs including a large lighted billboard along Soco Road.

Area

Haywood County North Carolina has a very progressive and active economic expansion agenda that make this area ideal for development.

Zoning

Zoned C-1 Commercial District

Nearby


Great Smoky Mountain National Park with Hiking, Fishing and Nature watching

Blue Ridge Parkway with panoramic views of the Smoky Mountains and fine dining

Cherokee Harrahs Casino and Entertainment Center Biltmore Estate and Winery

Price

\$5,950,000



16 Fie Top Rd

Maggie Valley, NC 28751 - Haywood County Submarket 120,233 SF For Sale at \$5,950,000 Retail Freestanding Building Built in 1968



Sale			
For Sale Sale Type	\$5,950,000 (\$49.49/SF) Investment	Status	Activ
Building _			
Туре	2 Star Retail Freestanding	I	
GLA			

Stories Tenancy Single 120,233 SF Typical Floor Owner Occup Docks Construction Masonry

400 free Surface Spaces are available; Ratio of Parking 3.33/1,000 SF

Frontage 123' on Soco Rd (with 1 curb cut) \$0.18/SF (2016)

Walk Score® Car-Dependent (15) Transit Score® Minimal Transit (0)

Land

Taxes

10,907,424 SF 250.40 AC Land SF Land Acres Bldg FAR 0.01

Zoning

7677-91-3975 Parcel

Tenants _

Name SF Occupied Ghost Town In The Sky 120,233 SF

Amenities

Pylon Sign Signage

Location _

Zip 28751 Submarket Haywood County Submarket Cluster Haywood County Asheville Market County Haywood North Carolina State CBSA Asheville, NC DMA Greenville-Spartanburg-Asheville-Anderson,NC-S...

Market Conditions _

Vacancy Rates	Current	YC	OY Change
Current Building	0.0%	\Leftrightarrow	0.0%
Submarket 1-3 Star	1.3%	•	1.4%
Market Overall	2.7%	٧	1.0%
NNN Asking Rents Per SF			
Submarket 1-3 Star	\$11.31	•	8.2%
Market Overall	\$14.95	•	4.7%
Submarket Leasing Activity			
12 Mo. Leased SF	24,143		93.9%
Months on Market	7.3	٧	35.3 mo
Submarket Sales Activity	Current		Prev Year
12 Mo. Sales Volume (Mil.)	\$9.2		\$33.7
12 Mo. Price Per SF	\$110		\$101

Property Contacts -Recorded Owner Lula Llc

NAI Beverly-Hanks Commercial Sale Broker

Demographics __

	1 Mi	3 Mi
Population	594	2,317
Households	289	1,114
Average Age	50.80	50.10
Median HH Income	\$34,277	\$38,874
Daytime Employees	524	1,329
Population Growth '17-'22	↑ 1.7%	1 2.9%
Household Growth '17-'22	↑ 1.4%	1 2.8%

Traffic

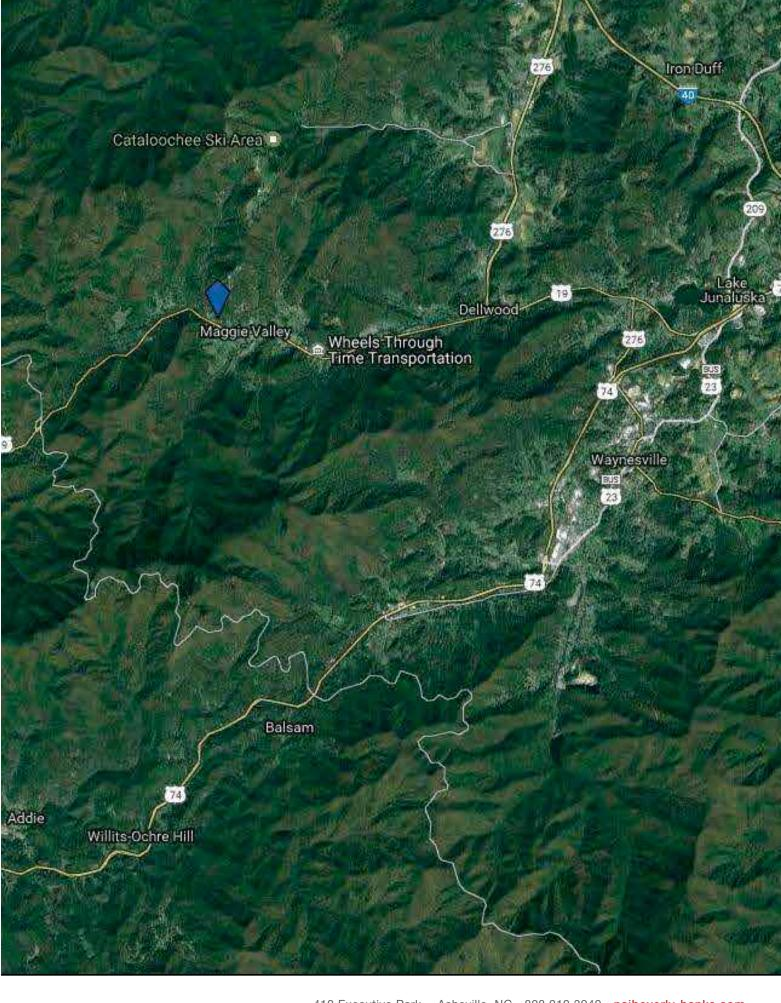
Collection Street	Cross Street	Traffic Vol	Year	Distance
Setzer Cove Rd	Soco Rd NE	890	2015	0.26 mi
Fie Top Rd	Cider Ridge Rd N	592	2015	0.29 mi
Soco Rd	Valley Creek Dr W	7,608	2015	0.40 mi
Johnson Branch Rd	Caldwell Dr S	323	2015	0.63 mi
Hannah Hill Rd	-	441	2015	0.69 mi
Made with TrafficMetrix® Products				

Assessment -

2016 Assessment

\$639,700 \$5.32/SF \$2,675,500 \$0.25/SF \$0.30/SF 133% of last s... Total Value \$3,315,200

Property ID: 8371451





Ghost Town in the Sky 16 Fie Top Road, Maggie Valley



















The Asheville MSA



Asheville is a growing and thriving community. Buncombe County has the lowest unemployment rate in the state of North Carolina. With a expanding economy Western North Carolina has a positive growth forecast.

Asheville Metro Economy Snapshot

December 2016 Year-over-Year Change

Over 1.8M sf of new CRE properties

Airport Activity - Total Passengers +1.8%

Retail Absorption of 344,800

Industrial Absorption of 727,800

Office Absorption of 407,200

New Commercial Permits 659

Value of Commercial Building Permits = \$235.5M



Haywood County

Haywood County enjoys a healthy climate and an abundance of pure, cold spring water. The summer days are pleasant and rarely excessively hot. The nights are invariably cool.

Haywood County includes portions of the Pisgah National Forest, Shining Rock Wilderness Area and the Great Smoky Mountains National Park. The county offers a variety of activities including fishing, hiking, hunting and seven challenging and scenic golf courses. Cataloochee Ski Area, North Carolina's oldest ski resort, is located atop Fie Top Mountain. The scenic Blue Ridge Parkway stretches 24 miles throughout the county.



For more information:

Billy Case

828 508 4527 • billycase@naibeverly-hanks.com

410 Executive Park Asheville, NC 28801 828 210 3940

naibeverly-hanks.com