SMITHRIDGE PLAZA 5001-5093 S McCARRAN BLVD.

RENO, NV 89502





5001-5093 **5 McCARRAN BLVD**





5001-5093 **5 McCARRAN BLVD** Reno, NV 89502





Ø-
8 -

PROPERTY FEATURES

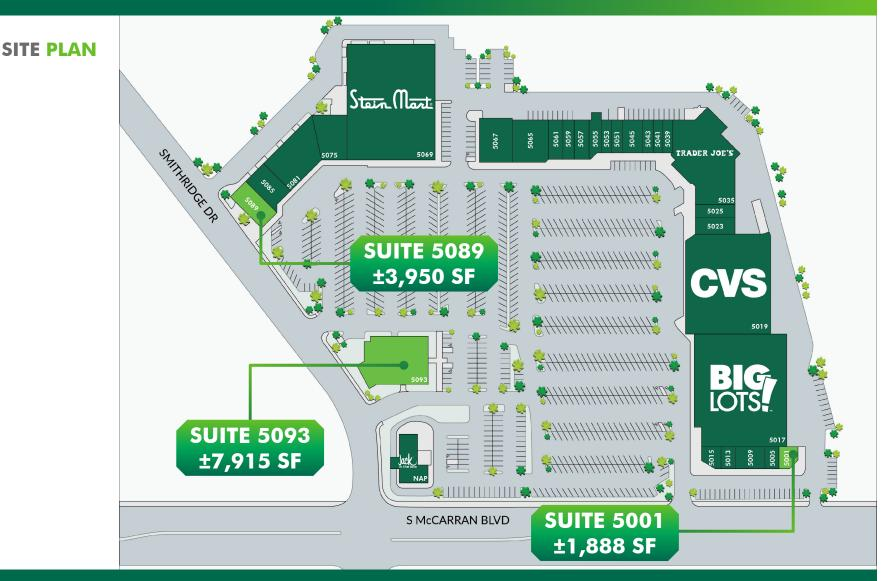
- + Multiple anchors including the market exclusive location for Trader Joe's ensures a large customer base frequenting the center daily
- + New ownership committed to delivering a quality tenant mix
- + Ample TI dollars available to qualified tenants

TRAFFIC COUNTS

Traffic Counts				
IR580/395N S of Moana Ln	134,000 ADT			
S Virginia St N of McCarran Blvd	23,000 ADT			
S McCarran Blvd W of Smithridge Dr	31,000 ADT			
S McCarran Blvd 0.1 mi W of Neil Rd	16,300 ADT			



5001-5093 S McCARRAN BLVD Reno, NV 89502



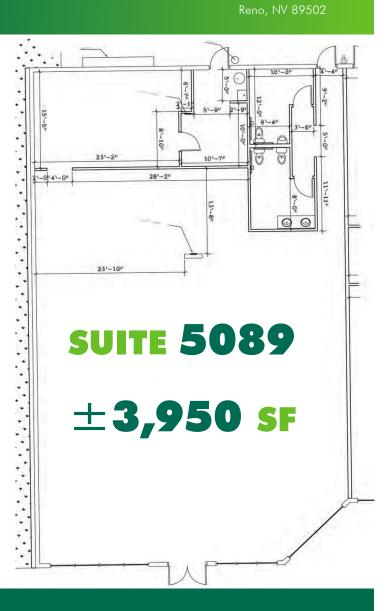
CBRE



HIGH IDENTITY END-CAP







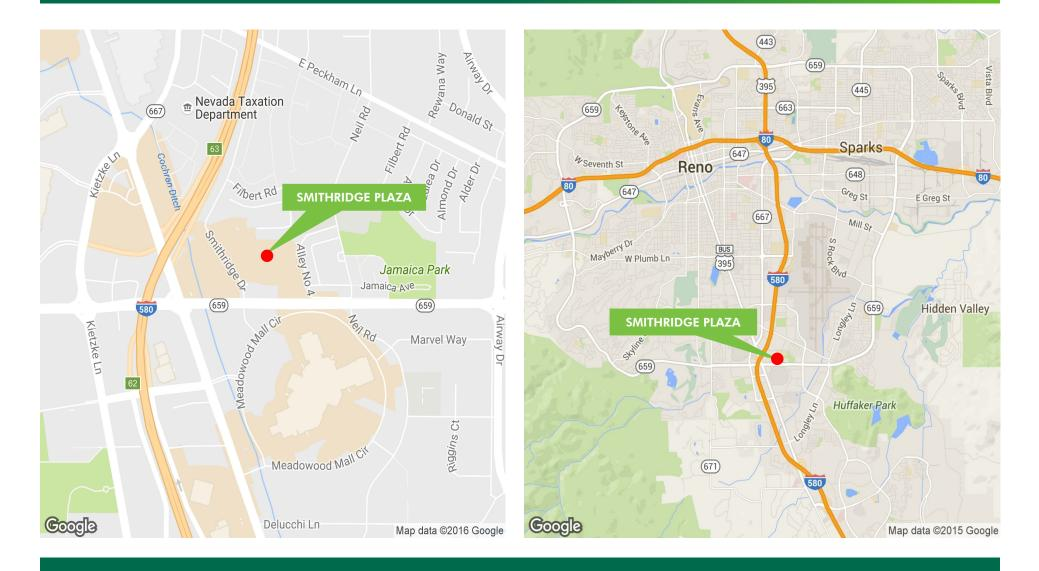
www.cbre.com/reno



5001-5093

S McCARRAN BLVD

5001-5093 S McCARRAN BLVD Reno, NV 89502





5001-5093 S McCARRAN BLVD

Reno, NV 89502

		ONE-MILE RADIUS	THREE-MILE RADIUS	FIVE-MILE RADIUS
	2018 POPULATION	12,364	76,156	185,129
POPULATION	2018 DAYTIME POPULATION	28,138	111,261	271,425
	2023 PROJECTED POPULATION	13,030	80,459	196,820
	2010 CENSUS POPULATION	11,313	70,467	168,153
	2010-2018 ANNUAL POPULATION GROWTH RATE	1.08%	0.95%	1.17%
	2018-2023 ANNUAL POPULATION GROWTH RATE	1.05%	1.11%	1.23%
	2018 MEDIAN AGE	31.3	37.2	38.3
S	% SOME COLLEGE OR HIGHER	40.7%	58.2 %	60.9 %
	2018 HOUSEHOLDS	4,514	31,149	77,351
Ő	2023 PROJECTED HOUSEHOLDS	4,717	32,721	82,012
Ō	2010 CENSUS HOUSEHOLDS	4,236	29,252	71,035
H	2000 CENSUS HOUSEHOLDS	4,743	29,632	66,066
HOUSEHOLD	2010-2018 ANNUAL HOUSEHOLD GROWTH RATE	0.77%	0.76%	1.04%
	2018-2023 ANNUAL HOUSEHOLD GROWTH RATE	0.88%	0.99%	1.18%
	2018 AVERAGE HOUSEHOLD SIZE	2.74	2.43	2.35
	2018 MEDIAN HOUSEHOLD INCOME	\$36,216	\$43,070	\$43,895
ME	2023 PROJECTED MEDIAN HOUSEHOLD INCOME	\$39,824	\$49,057	\$49,935
Q	2018 AVERAGE HOUSEHOLD INCOME	\$49,038	\$65,410	\$69,722
ž	2023 PROJECTED AVERAGE HOUSEHOLD INCOME	\$56,924	\$73,918	\$77,878
	2018 PER CAPITA INCOME	\$18,336	\$27,489	\$29,937
	2018 HOUSING UNITS	5,140	34,843	86,834
	2018 OCCUPIED UNITS	4,514	31,149	77,351
NG	2018 VACANT UNITS	626	3,694	9,483
OUSIN	2018 OWNER OCCUPIED UNITS	1,160	12,720	32,507
	2018 RENTER OCCUPIED UNITS	3,354	18,429	44,844
Ĭ	2018 MEDIAN HOUSING VALUE	\$159,694	\$274,923	\$305,641
	2018 AVERAGE HOUSING VALUE	\$209,173	\$359,305	\$382,446

5001-5093 **5 McCARRAN BLVD** Reno, NV 89502



之

CONTACT US

SHAWN SMITH First Vice President +1 775 823 6961 shawn.smith@cbre.com

SEAN RETZLOFF

Associate +1 775 823 6938 sean.retzloff@cbre.com

© 2019 CBRE, Inc. The information contained in this document has been obtained from sources believed reliable. While CBRE, Inc. does not doubt its accuracy, CBRE, Inc. has not verified it and makes no guarantee, warranty or representation about it. It is your responsibility to independently confirm its accuracy and completeness. Any projections, opinions, assumptions or estimates used are for example only and do not represent the current or future performance of the property. The value of this transaction to you depends on tax and other factors which should be evaluated by your tax, financial and legal advisors. You and your advisors should conduct a careful, independent investigation of the property to determine to your satisfaction the suitability of the property for your needs. CBRE and the CBRE logo are service marks of CBRE, Inc. and/or its affiliated or related companies in the United States and other countries. All other marks displayed on this document are the property of their respective owners. Photos herein are the property of their respective owners and use of these images without the express written consent of the owner is prohibited. PN 264059

